

# GXD 165-350 4X2





\* Satellite Navigation functions and maps provided at no extra cost, with up to four quarterly updates provided by user free download for the first three years of ownership, after which updates can be purchased at additional cost.

# AUSTRALIA'S TOP SELLING TRUCK BRAND SINCE 1989.

# AT A GLANCE

**GVM** 16,500 kg **GCM** 38,000 kg

Power 257 kW @ 2,000 rpm Torque 1,422 Nm @ 1,400 rpm

## **ADVANCED TECHNOLOGY**

Emissions: Euro V / ADR 80/03

Driver airbag with seatbelt pretensioner

ADR 42 compliant sleeper with mattress

ECE-R29 compliant cab

ECE-R93 compliant Front Underun

Protection Device (FUPD)

Anti-lock Braking System (ABS)

Cross lock

Electro-hydraulic cab tilt

Coil spring cab suspension

Front stabiliser bar

Cruise control

Isri 6860 seat with integrated seatbelt





# GXD 165-350 4XZ

# DRIVELINE AND CHASSIS SPECIFICATIONS

## **ENGINE: ISUZU 6UZ1-TCN**

**Type:** 6 cylinder 24 valve SOHC

**Displacement:** 9,839 cc **Compression Ratio:** 17.5:1

Bore x Stroke: 120 mm x 145 mm

 Max power
 (DIN-NET):
 257 kW (345 HP) @ 2,000 RPM

 (JIS Gross):
 265 kW (355 HP) @ 2,000 RPM

Max torque (DIN-NET): 1,422 Nm (1,049 lb.ft) @ 1,400 RPM (JIS Gross): 1,472 Nm (1,086 lb.ft) @ 1,400 RPM

**Induction system:** Electronically controlled variable nozzle turbocharger with air-to-air intercooler.

Fuel injection: Direct injection high pressure common rail system.
Emission control system: Cooled EGR with exhaust Diesel Oxidation
Catalyst (DOC). ADR 80/03 (Euro V) compliant.

## **CLUTCH (MANUAL TRANSMISSION MODEL)**

- Air assisted hydraulic control. Single plate 432 mm diameter.
- Total lining area: 1,923 cm2

## **TRANSMISSION**

#### ZF 9 S 1310 TO (manual model)

- 9 speed with synchromesh on gears 1-8. Repeat 'H' shift pattern
- PTO provision at rear of transmission case
- Gear ratios (:1) Crawler: 9.48

2nd 3rd 4th 5th 6th 7th 8th Rev 1st 6.58 4.68 3.48 2.62 1.89 1.35 1.00 0.75 8.97

# **ALLISON 4430 series (auto model)**

- 6 speed automatic. 5th generation electronic controls with adaptive shift .
- · Allison long life TranSynd synthetic fluid.
- LHS and top PTO openings on transmission bellhousing. Engine driven PTO drive gear.
- Gear ratios (:1)

1st 2nd 3rd 4th 5th 6th Rev 4.70 2.21 1.53 1.00 0.76 0.67 5.55

# **AXLES**

#### Front: MERITOR

• FG941 reverse Elliot I-beam. 6,600 kg capacity.

#### Rear: MERITOR

- RS-23-161G. 10,400 kg capacity.
- · Driver controlled cross lock.
- Drive ratio: 4.888:1 (manual model), 5.375:1 (auto model)

## **SUSPENSION**

#### Front:

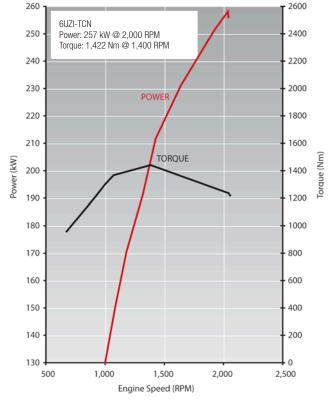
- Single stage alloy steel taper leaf springs.
- · Double acting hydraulic shock absorbers. Stabiliser bar.

#### Rear

- Hendrickson HAS230 airbag. 10,400 kg capacity at ground.
- · Outboard mounted double acting shock absorbers.

#### **BRAKES**

- Meritor 'Q-Plus' dual circuit full air 'S-cam' front and rear drum brakes with auto slack adjusters and LSPV.
- ABS.
- Front drum size: 419 x 127 mm
- Rear drum size: 419 x 178 mm
- Spring park brake.
- Air controlled exhaust brake.
- · Air dryer.
- · Trailer brake connection at rear of cab.



## **STEERING**

- · Power assisted recirculating ball steering.
- Gear ratio: 18.5:1
- Turns lock to lock: 3.7
- Maximum angle: 40° (inside wheel) / 32° (outside wheel)

# **WHEELS AND TYRES**

- 22.5 x 8.25 ten stud ISO standard steel wheels.
- Steer axle: 295/80R22.5 152/148M Michelin X Multi Z Tubeless.
- Drive axle: 11R22.5 148/145L Michelin X Multi D Tubeless.
- Maximum tyre rating:

Steer axle: 7,100 kg Drive axle: 11,600 kg

. Spare wheel rim supplied.

# **CHASSIS FRAME**

- Cold rivetted ladder frame. HT540A high tensile weldable steel sidemembers.
- Frame dimensions:

Side rail (mm): 285 x 85 x 7.0 Rear frame width (mm): 850

• Turntable angles fitted.

#### **FUEL TANK**

- Frame mounted 400L aluminium fuel tank.
- · Lockable fuel cap.

# **ELECTRICAL SYSTEM**

- 24 volt electrical system
- 90 amp alternator
- 24 volt, 5.0 kW starter motor
- 2 x 115E41L (651 CCA) batteries connected in series

# CABIN SPECIFICATIONS AND APPOINTMENTS

## **CAB EXTERIOR**

- All steel construction with electro-hydraulic cab tilt. High tensile steel used for cab underframe.
- · Complies with ECE-R29 cab strength standard.
- Full floating cab with coil spring suspension and hydraulic shock absorbers.
- · Heavy duty non slip entry steps.
- 90° opening internally reinforced front doors.
- · Water spray suppression guards and front mudflaps.
- · Laminated windscreen with shade band.
- Two speed windscreen wipers, with intermittent wipe mode.
- Halogen multi-reflector headlamps incorporating turn signals and front foglamps. Additional door mounted side indicator lamps.
- Combination brake, turn, reverse and marker lamps, registration plate illumination lamps. Reverse alarm.
- Roof-mounted clearance lamps.
- Heated and powered exterior main mirrors with flat glass and additional powered convex "spot" mirrors.
- · Chrome grille.
- · Body coloured steel air dam bumper.
- FUPD underun bar complies with ECE-R93.
- Trailer air and electrical connectors at rear of cab.

#### **CAB INTERIOR**

- Isri 6860 air suspension driver's seat with pneumatic lumbar support, height, rake and automatic weight adjustment.
- Front passenger adjustable bucket seat and front centre seat with folding seat back.
- 3-point lap sash seatbelts in all outboard seating positions. Driver seatbelt with pretensioner integrated with driver seat. Centre seat lap belts.
- ADR 42 compliant sleeper with mattress.
- Driver airbag.
- Door and roof pillar entry assist grips.
- Full interior trim, padded roof lining and vinyl floor covering. Overhead front storage compartments.
- Tilt/Telescopic adjustable steering column, soft feel urethane steering wheel.
- Electric windows.
- · Central locking with remote keyless entry.
- Twin cup holders. 24V cigarette lighter. Dashboard hook.
- · Front door mounted storage pockets and driver's side ashtray.
- · Centre console box with storage tray.
- Front passenger glovebox.
- Fully integrated auto control air conditioning and heater/demister with 4-speed fan and outlets for windscreen, side windows, face and floor.
- Fluorescent type interior lamp with On/Door/Off switch.
- 2 DIN, two speaker multimedia unit with 6.2" LCD capacitive touch screen.
   1.6GHz processor with Android operating system. DAB+ digital radio and fully integrated Bluetooth with voice recognition. Inbuilt PDF, photo and movie viewer. Internet radio accessible via smartphone.
   32GB internal file storage. USB and auxilliary input connection provisions. Firmware and map updates possible via smartphone.
- DIN sized compartment for storage or for CB radio installation.

## **ISUZU SATELLITE NAVIGATION**

- Integrated with radio/CD multimedia unit. Displayed information includes:
- · Points of interest and Isuzu truck dealer locations
- · Road safety alerts
- Speed limits and traffic signals
- Route selection based on entered information such as vehicle weight and dimensions

## **DRIVER CONTROLS**

- Key-operated engine start/stop and steering lock. Engine idle speed control.
- Cross lock engage switch.
- Pushbutton gear selection control (auto model).
- Left side combination stalk: Windscreen wipers, washers and exhaust brake.
- Right side combination stalk: Turn signals, headlamps and cruise control.
- Trailer brake control valve.

#### INSTRUMENTATION

- Electronically driven speedometer and tachometer. Digital odometer with integrated dual tripmeter. Engine coolant temperature, fuel level and air pressure gauges.
- Warning lamps: Check engine, oil pressure, ABS, SRS airbag, alternator charge, service brakes, park brake, seatbelt unfastened, low air pressure, low fuel level, cab lock.
- Indicator lamps: Warm up system, high beam, exhaust brake,turn signals, cruise control.
- Transmission oil level, oil life, filter life, and condition monitor display (auto model)
- Multi information display. Shows service interval, vehicle systems status, instantaneous and average fuel consumption, hourmeter, voltmeter, time/ day/date and includes 40-120km/h adjustable vehicle speed warning.

## **GENUINE ACCESSORIES**

Include the following (extra cost, request a brochure and further details from your Isuzu dealer):

#### Multimedia unit:

- Supports up to five camera inputs. One digital camera with infra red and rear microphone input active when reversing. Four analogue cameras.
- Reversing sensors
- Tyre pressure monitoring system

#### Other:

- · Airbag compatible bullbar.
- Air deflector.

# ISUZU CARE

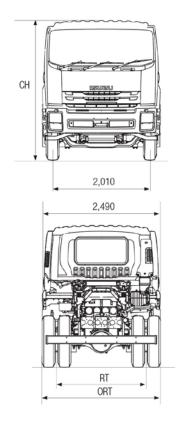
Isuzu Care gives truck owners access to products and services including Roadside Assist, Service Agreements, Extended Care, Extended Isuzu Assist and the Isuzu Care Centre. Call 1800 035 640.

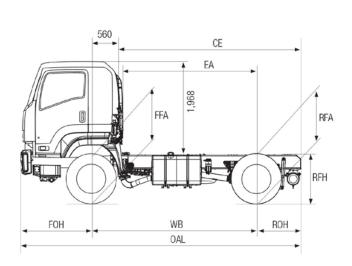


WEIGHTS (kg)								
Ratings* Loading Limit* (at gro					Cab Chassis Weight #			
Models	GVM	GCM	Front	Rear	Front	Rear	Total	
GXD 165-350 PM	16,500	38,000	6,600	10,400	3,885	1,620	5,505	
GXD 165-350 AUTO PM	16,500	38,000	6,600	10,400	4,060	1,655	5,715	

<sup>\*</sup>Vehicle ratings and front/rear weight limits are subject to government regulatory requirements and weight distribution analysis. 16,5000 kg is maximum optional GVM rating. Consult your Isuzu dealer to select the correct vehicle for your specific application. # Cab chassis only as supplied and including 10 litres of fuel.

								Turning Circle (m)					
Models	WB	OAL	FOH	ROH	EA	CE	RT	ORT	СН	FFA (unladen)	RFA (unladen)	RFH (unladen)	KERB TO KERB
GXD 165-350 PM / AUTO PM	3,480	5,895	1,480	935	2,800	3,855	1,840	2,445	2,980	925	1,035	1,040	13.1





PERFORMANCE (calculated - typical paved road)					
		Geared Speed* (top gear at peak power engine RPM)	Low Speed Gradeability (lowest forward gear assuming no wheel slip)	Engine Speed (top gear at 100km/h)	
GXD 165-350	At 38,000 kg GCM	106 km/h @ 2,000 RPM	30%	1,895 RPM	
GXD 165-350 AUTO	At 38,000 kg GCM	107 km/h @ 2,000 RPM	39%	1,860 RPM	

\* Maximum speed achievable depends on vehicle frontal area as well as other factors. Consult your Isuzu dealer for more detailed information. Vehicle is speed limited to 100 km/h.

ISUZU WARRANTIES					
STANDARD <sup>1</sup>					
New Vehicle 3 years • 250,000km • 4,000 hours					
Cab Perforation Corrosion 3 years • unlimited km					
Isuzu Assist: 24 hour roadside assistance (3 years, unlimited km)*					
EXTENDED CARE <sup>2</sup>					
Extended Warranty: 5 years • 400,000km • 6,000 hours					
Isuzu Assist: 24 hour roadside assistance (5 years, unlimited km)					

ORDER CODES				
Model	Code			
GXD 165-350 PM	FH-GXDJJ-A18 (LM81I)			
GXD 165-350 AUTO PM	FH-GXDJJ-K18 (LM81I)			

<sup>1</sup> Subject to the conditions outlined in the IAL New Vehicle Warranty, the Isuzu GXD model carries a standard factory warranty which covers the owner: (i) for the entire vehicle, for the first 36 months or 250,000 km or 4,000 hrs (whichever comes first), (ii) against cab perforation corrosion, for 36 months and unlimited kilometres: <sup>2</sup> Extended Warranty as illustrated may be purchased to cover the owner against the failure of original components, but may exclude some components and expendable items such as oil, filters, etc. "Valid for three years from the date of new vehicle purchases. All Isuzu warranties are subject to mandatory prescribed terms under Australian Consumer law including customer guarantees. For more details visit the Isuzu website which explains Isuzu warranties in more detail, or alternatively contact your local dealer. All warranties commence from date of delivery.

ISUZU AUSTRALIA LIMITED ABN 97 006 962 572 ("AL"). The information in this spec sheet was correct at time of printing, but all measurements, specifications and equipment are subject to change without notice. Some equipment may have been changed and/or is available at extra cost. Ut. may make changes at any time without notice, in prices, colours, materials, equipment and models. IAL makes all reasonable attempts to ensure the availability of all which loss and equipment. The information in this spec sheet is general in nature. Your Isuzu dealer can confirm all measurements, specifications and vehicle / equipment availability upon request. To the extent permitted by the law, IAL is not liable to any person as result of reliance on the content of this spec sheet.

