PKC Series - Euro 5

MODEL: PK 16-280 - PK 17-280

Engine

UD Trucks GH7

PKC280/PKC280AS-Automatic

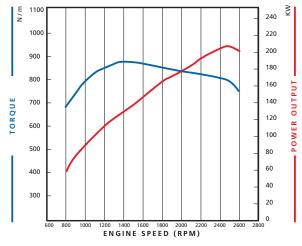
GVW	16500kg	
GCW	28500kg	

ENGII

Model



UD TRUCKS MOTOR GH7 ENGINE PERFORMANCE CURVE



	Engine Cooling System	
	Corrugated fin type	
ump	Centrifugal	
tank	Expansion type fitted	
ature control	Wax pellet type thermostat	
ing oil	Oil cooler fitted	
	11 blade, mounted on viscous hub	

Radiato

Water p

Header

Tempera

Lubricat

Model

Ratios

System

Batteries Alternator

Tank Capacity Fuel system Fuel filter

AdBlue tank

Gearshift

Fan

Gearbox

Allison 3060P fully automatic six forward speeds and one reverse		
Automatic		
1st 3.49 2nd 1.86 3rd 1.41 4th 1.00 5th 0.75 6th 0.65 Rev 5.03		
Electrical System		
24 volt negative earth		
2 x 12 volt 115 Ah.		
130 amp with built-in IC regulator		
Fuel system		
200 litre steel tank on LHS chassis		
Electronic controlled common rail injection system		
Cartridge type primary and secondary filters with water separator.		
50 litre capacity		

Туре Six cylinder inline, OHC, 4 valves per cylinder, 4 stroke, direct injection, turbo charged diesel with intercooler Displacement 7013cc Bore and stroke 110 x 123mm Maximum Power ECE 206Kw (280ps) at 2500rpm (nett) Maximum Power JIS 214Kw (291ps) at 2500rpm (gross est) 883 Nm (651lb/ft) at 1400rpm (nett) Maximum torque ECE Maximum torque JIS 917Nm (676lb/ft) at 1400rpm (gross est) On load max rpm 2600 Compression ratio 17.5:1 17.4 litres Oil capacity Lubrication system Forced feed by gear pump Air cleaner Dry paper element type Standard air intake Snorkel type at rear of cab Emission standard Euro 5 SCR system Selective Catalytic Reduction

Front Axle

UD Trucks Dropped Forged reverse Elliot "1" Beam Rated at 6,500kg

Rear Axle UD Trucks Fully floating pressed steel banjo housing

11,00kg Differential

UD Trucks Single reduction hypoid 6.166:1

UD TRUCKS

UD Truck Distributors (NZ) Ltd. Authorised Distributor for UD Trucks Corporation

DRIVELINE, ELECTRICAL & FL

Model

Model

Туре

Model

Type Standard Ratio

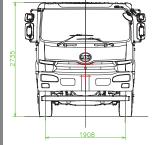
Factory rated at

	_		
A			1

PK 16-280/Auto - PK 17-280/Auto

Ñ		Chassis		Suspension	
CHASSIS	Туре	Ladder channel section side rails	Front	3 x Semi-elliptic tapered leaf springs. 80 x 1400mm	
Ð	Dimension	250/ x 80 x 8mm	Spring constant	33.5 kg / mm per spring	
	Width 860mm Material Pressed carbon steel Brakes Brakes		Rear - Spring	Semi-elliptic 2 stage leaf. 9 main springs 80mm x 1600mm 8 helper springs 80mm x 1100mm	
			Option Spring constant	112.5kg/mm	
			Rear - Air Option	Hendrickson HAS230, 2 bag fully floating with torgue rod	
	Service	vice Full air dual line system, automatic adjusting tapper roller		and shock absorbers	
	Drum dimensions	410mm		Steering & Wheels	
	Front	2,480 cm ²	Туре	Integral power assisted recirculating ball steering box	
	Rear	1,672 cm ²	Reduction ratio	22.42:1	
	Total lining	6,128 cm ²	Steering wheel	460mm diameter moulded polyurethane grip	
	Parking brakes	Spring brakes acting on rear wheels	Steering column	Fore / aft tilt, telescopic and lockable	
	Auxiliary brakes	Exhaust butterfly type brake	Road Wheels	Pressed steel disc 8.25 x 22.5, 10 stud, 165mm offset	
	ABS	Wabco 4 channel	Tyres	275/75 R 22.5 tubeless radials	
S		Gauges		Interior	
CAB & INSTRUMENTS	Instrument gauges	Fuel, dual air pressure, tachometer, AdBlue gauge. Speedometer with odometer and trip meter	Drivers seat	Cloth trimmed high-back multi adjustable air suspended seat with automatic height control. 3 point ELR lap sash seatbelts	
	Multi Display	Water temperature, Engine oil temperature, Engine oil pressure day, date and time, service intervals	Passengers seat	Cloth trimmed reclining high-back type fixed seat with 3 point ELR lap sash seatbelts	
Š		Warning Devices	Sun visors	Driver and passenger side	
B	Warning lamps	Engine control warning, low air pressure, Low brake fluid, ABS, parking brake/spring brake, hazard, air filter element,	Overhead tray	Document holders on drivers and passenger side	
		low oil pressure, battery charge, SCR warning indicator	Cup holder	Slide out of dash	
	Indicator lamps	Turn signal, Exhaust brake, air heater, high beam, cruise control	Floor covering	Vinyl	
		Bunk	Bed in rear of cab, cloth trimmed type		
	Devices include	Audible warning Low brake fluid, low air pressure, coolant level and		Standard equipment	
		overheating, reversing, oil temp, engine over run, EHS system	Control switches	Two stalk controls which incorporate 1. Turn signal, lighting, cruise control	
		Exterior		2. Wiper/washer/engine/exhaust brake, hazard warning	
	Туре	Steel Construction fully suspended forward control ECE R29 compliant	Features	 SRS Drivers air bag with seatbelt Cigar lighter Electric horn Erot rest 	

Dimensions & Performance



Cab suspension

Windshield wiper

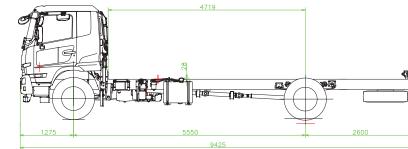
Tilting

Windshield

Side and rear

Cab front lid

Mirrors



Lamps

Cab & Chassis Weights Kg

With 200 litres of fuel, 50 litres AdBlue, spare wheel and tools			
Model	Front	Rear	Total
PK 16-250/A Leaf	3300	2130	5450
PK 17-250/A Air	3290	2120	5410

IMPORTANT NOTICE: Weights obtained by weighing a vehicle on a NZ Govt. certified weighbridge. Please note that weights may vary from unit to unit.



Foot restSpare tyre

Equipped tyre carrier
Tool kit

UD Truck Distributors (NZ) Ltd, P O Box 76 326, Manukau City 2241.

Door intrusion bars
Air conditioner/Heater demister

Engine idling control button
Electric windows
Central Locking with keyless entry
AM/FM radio with CD player

Halogen head lamps
Hazard / Turn signal / Clearance lamps
Stop / Tail lamps
Reversing Lamp
License plate lamp

 4 mode operation with 4 speed fan

This specification sheet applies to vehicles supplied by UD Truck Distributors (NZ) Ltd for the New Zealand market from September 2011. In accordance with UD Trucks Corporation policy of continuous improvement, the right is reserved to change specifications without notice.

Spring suspension with hydraulic shock absorbers

Two arms, dual speed with intermittent operation

Hinged for easy checking of maintenance (clutch fluid,

Heated and electrically operated main mirrors. Passenger side

Torsion bar type

Tinted safety glass

coolant, washer reservoir)

rear and downward spotter mirrors

Laminated tinted safety glass